

Health Applications



AVOID physically touching the Skin with the NANO materials and GANS. Never Consume/Eat Ganses. This is for Experimental and Testing Purpose only. Try at your own risk. Your health is your responsibility. No Approved Therapeutic Claims. No Clinical Study has been established yet. Further Study and Consultation is required. General Public and Open Documentation is required.

Kfss

For EXTERNAL USE ONLY - DO NOT APPLY TO OPEN WOUNDS

Use Cloth to cover sensitive skin areas before applying.

rylim

AVOID TOUCHING THE SKIN WITH NANO MATERIALS AND GANS

WARNING

AVOID physically touching the Skin with the NANO materials and GANS NEVER CONSUME or EAT GANSES This is for Experimental and Testing Purpose only. Try at your own risk. Your health is your responsibility. No Approved Therapeutic Claims. No Clinical Study has been established yet Further Study and Consultation is required. General Public and Open Documentation is required. For EXTERNAL USE ONLY - DO NOT APPLY TO OPEN WOUNDS Use Cloth to cover sensitive skin areas before applying.

NEVER CONSUME EAT ANY GANSES. **SUSE PROT •F**(FETY GLOV

WARNING

AV OID physically touching the Skin with the NANO materials and GANS NEVER CONSUME or EAT GANSES This is for Experimental and Testing Purpose only. Try atyour own risk. Your health is your responsibility. No Approved Therapeutic Claims. No Clinical Study has been established yet Further Study and Consultation is required. General Public and Open Documentation is required. For EXTERNAL USE ONLY - DO NOT APPLY TO OPEN WOUNDS Use Cloth to cover sensitive skin areas before applying.

Testing 2: Gans Health Tubes (GHT)

- Objective:
 - To be able to relieve and process other pains and physical ailments resulting to an improved health
- Methods:
 - Use a Guide on Accupressure Meridian Points
- Materials Needed:
 - Nano Coated Copper Wires
 - Plastic Tubes
 - Hot Glue / Silicone sealant

GHT: How to make?

WARNING

This is for Experimental and Testing Purpose only. Try at your own risk. Your health is your responsibility. No Approved Therapeutic Claims. No Clinical Study has been established yet. Further Study and Consultation is required. General Public and Open Documentation is required. For EXTERNAL USE ONLY – DO NOT APPLY TO OPEN WOUNDS Use Cloth to cover sensitive skin areas before applying. AVOID physically touching the Skin with the NANO materials and GANS

Prepare the Materials Need.

- Nano Coated Copper Wire (or any diameter size and length desired)
- 5mm Diameter Plastic Tube
- Rubber / Sealant / Hot Glue
- Plastic cylinder/tubes to connect

How to Nano Coat?

Youtube:

https://www.youtube.com/watch?v=JL64BQeEjEo

"keshefoundation nano coating"

Facebook Group: "How To Create Energy In Your Home -Universal Stone Teachings"





GHT: How to make?

This is for Experimental and Testing Purpose only. Try at your own risk. Your health is your responsibility. No Approved Therapeutic Claims. No Clinical Study has been established yet. Further Study and Consultation is required. General Public and Open Documentation is required. For EXTERNAL USE ONLY – DO NOT APPLY TO OPEN WOUNDS Use Cloth to cover sensitive skin areas before applying. AVOID physically touching the Skin with the NANO materials and GANS

Ν

R

W

N

G

- 2. Make your Nano Copper wire configurations at your choice
 - Simple pointed and curve
 - Counter Clockwise Single Coil
 - Counter Clockwise Double Coil
 - -Allen and a second second
 - Other possible configurations

GHT: How to make?

WARNING

This is for Experimental and Testing Purpose only. Try at your own risk. Your health is your responsibility. No Approved Therapeutic Claims. No Clinical Study has been established yet. Further Study and Consultation is required. General Public and Open Documentation is required. For EXTERNAL USE ONLY – DO NOT APPLY TO OPEN WOUNDS Use Cloth to cover sensitive skin areas before applying. AVOID physically touching the Skin with the NANO materials and GANS

Cut some Plastic Tubes at desired length to contain the

Nano Coated Copper Wire Plastic Tube (Nano Coated / Not)

-(011111111111)

Gans Mix.

CCW N.C Coiled Health Tube (Can be Single or Double Coil)

Gans Mix

Gans Health Tube - Wired

WARNING

GHT: Configurations

This is for Experimental and Testing Purpose only. Try at your own risk. Your health is your responsibility. No Approved Therapeutic Claims. No Clinical Study has been established yet. Further Study and Consultation is required. General Public and Open Documentation is required. For EXTERNAL USE ONLY – DO NOT APPLY TO OPEN WOUNDS Use Cloth to cover sensitive skin areas before applying. AVOID physically touching the Skin with the NANO materials and GANS








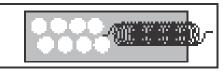
CCVV N.C Coiled Health Tube (Can be Single or Double Coil)

-.@8131351818139

CWN.C Coiled H.Tube



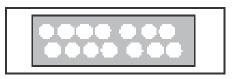
Gans Health Tube - Wired



CCW N.C Coiled Gans H.Tube (Can be Single or Double Coil)



CC N.C Coiled Gans H. Tube



Gans Health Tube

GHT: How to Use?

This is for Experimental and Testing Purpose only. Try at your own risk. Your health is your responsibility. No Approved Therapeutic Claims. No Clinical Study has been established yet. Further Study and Consultation is required. General Public and Open Documentation is required. For EXTERNAL USE ONLY – DO NOT APPLY TO OPEN WOUNDS Use Cloth to cover sensitive skin areas before applying. AVOID physically touching the Skin with the NANO materials and GANS

N

R

Ν

G

1. Always remember in Plasma Technology, Intentions always counts. Your <u>Good</u> intentions is amplified and directed to the person. As well as the persons' own intentions and emotions.



GHT: How to Use?

WARNING

This is for Experimental and Testing Purpose only. Try at your own risk. Your health is your responsibility. No Approved Therapeutic Claims. No Clinical Study has been established yet. Further Study and Consultation is required. General Public and Open Documentation is required. For EXTERNAL USE ONLY – DO NOT APPLY TO OPEN WOUNDS Use Cloth to cover sensitive skin areas before applying. AVOID physically touching the Skin with the NANO materials and GANS

2. Remember:

ALWAYS DO YOUR BEST. WHAT YOU PLANT NOW, YOU WILL HARVEST LATER

OG MANDINO

The more you give the more you receive.
Give and it shall come back to you.
What you Plant, You Harvest.
All of these principles are working in the All Creation that our Creator made.

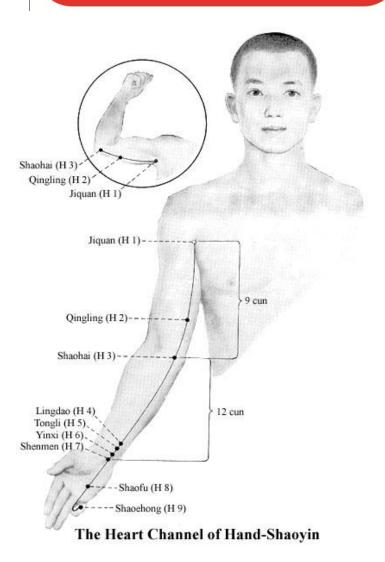
GHT: How to Use?

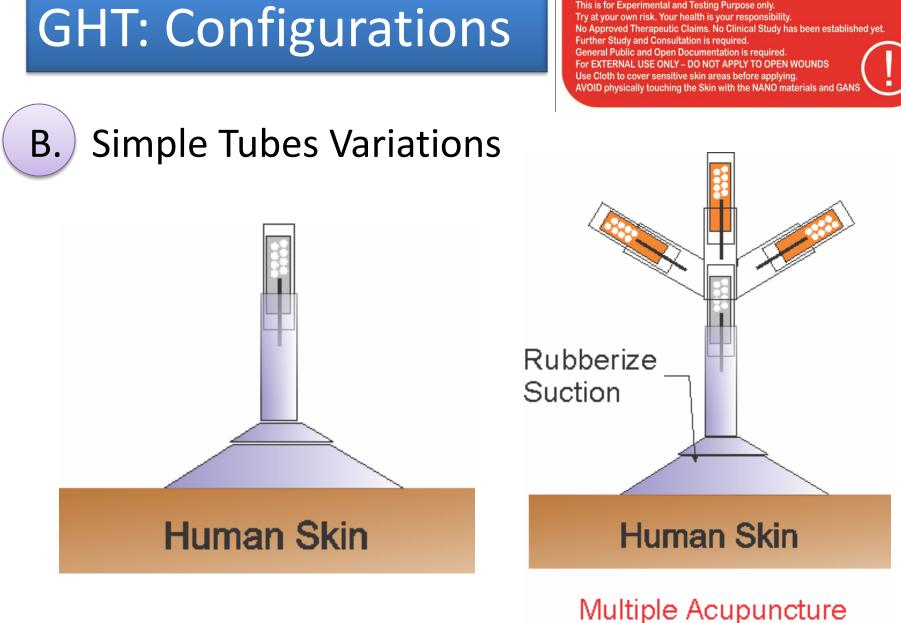
3. You can try any possible configuration using the Acupuncture Meridians depending on your patients requirement. (search in google: "Acupuncture points"

http://www.wingchunkwoon.com/)

WARNING

This is for Experimental and Testing Purpose only. Try at your own risk. Your health is your responsibility. No Approved Therapeutic Claims. No Clinical Study has been established yet. Further Study and Consultation is required. General Public and Open Documentation is required. For EXTERNAL USE ONLY – DO NOT APPLY TO OPEN WOUNDS Use Cloth to cover sensitive skin areas before applying. AVOID physically touching the Skin with the NANO materials and GANS





Meridian Points

WARNING

GHT: Configurations

This is for Experimental and Testing Purpose only. Try at your own risk. Your health is your responsibility. No Approved Therapeutic Claims. No Clinical Study has been established yet. Further Study and Consultation is required. General Public and Open Documentation is required. For EXTERNAL USE ONLY – DO NOT APPLY TO OPEN WOUNDS Use Cloth to cover sensitive skin areas before applying. AVOID physically touching the Skin with the NANO materials and GANS

N

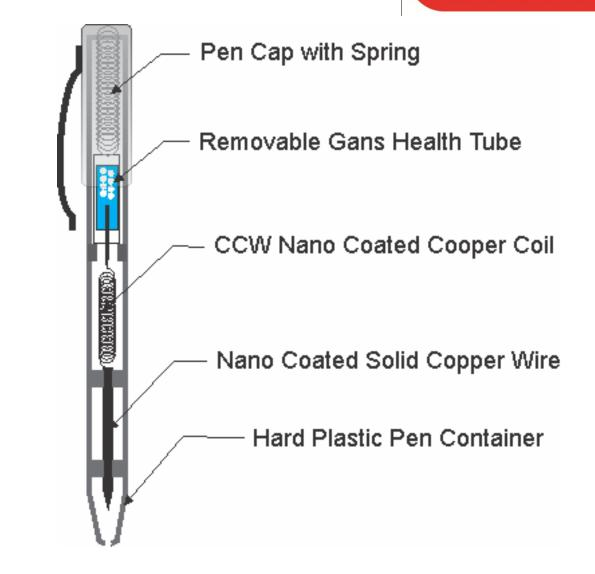
R

Α

W

Ν

G



GHT: Configurations

This is for Experimental and Testing Purpose only. Try at your own risk. Your health is your responsibility. No Approved Therapeutic Claims. No Clinical Study has been established yet. Further Study and Consultation is required. General Public and Open Documentation is required. For EXTERNAL USE ONLY – DO NOT APPLY TO OPEN WOUNDS Use Cloth to cover sensitive skin areas before applying. AVOID physically touching the Skin with the NANO materials and GANS

N

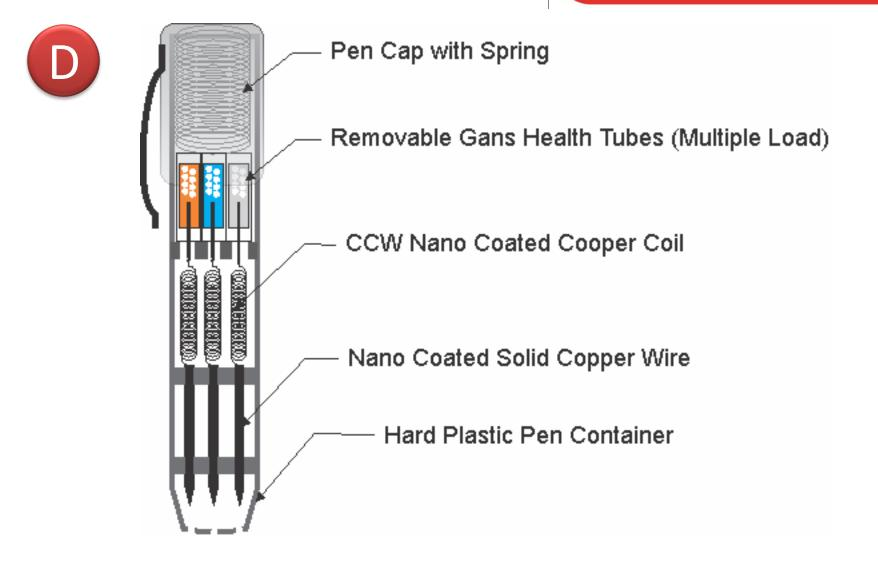
R


Α

W

Ν

G





Syringe Plastic Cylinder with Teflon to seal the Gans Mix

WARNING

GHT: Configurations

This is for Experimental and Testing Purpose only. Try at your own risk. Your health is your responsibility. No Approved Therapeutic Claims. No Clinical Study has been established yet. Further Study and Consultation is required. General Public and Open Documentation is required. For EXTERNAL USE ONLY – DO NOT APPLY TO OPEN WOUNDS Use Cloth to cover sensitive skin areas before applying. AVOID physically touching the Skin with the NANO materials and GANS

F. Bracelet Type by V.C. Gino Di Serio (FB): Was use for his Fathers Health Condition.

Here is the full Story:

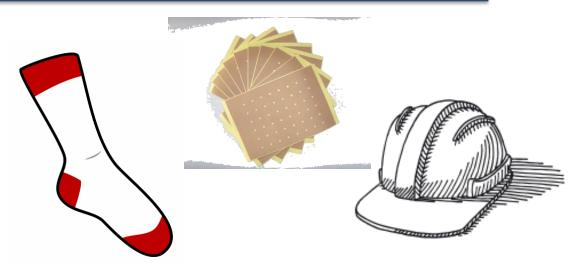
https://www.facebook.com/se arch/str/golden%20age%20of %20gans%20father%20bracele t/keywords top? mref=mess age_bubble



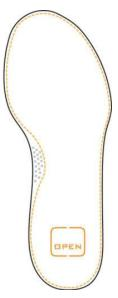
GHT: Suggested Configurations

- G. Helmet Type
- H. Socks Pads
- I. Shoe Pads
- J. NHW Chairs
- K. Simple Patches
- L. Gloves









NHW: Configurations

Belt with 55 NHW points by **Andy Ross (FB)**



WARNING

This is for Experimental and Testing Purpose only. Try at your own risk. Your health is your responsibility. No Approved Therapeutic Claims. No Clinical Study has been established yet. Further Study and Consultation is required. General Public and Open Documentation is required. For EXTERNAL USE ONLY – DO NOT APPLY TO OPEN WOUNDS Use Cloth to cover sensitive skin areas before applying. AVOID physically touching the Skin with the NANO materials and GANS



Plasma Health General Protocols

Coils:

Α.

- Consider the tightness of the Coil (Distance of Gaps)
- Number of Windings
- Coiling Rotation (CW / CCW)
- Pancake Coil or Vertical Coil
- Use in Health Cups
- Always make a two coils, Magnetical and Gravitational
- Gravitational must be 10% smaller in mass

08-13 to 18-15

- 1. Tooth Ache 3 min
- 2. Head Ache 5 min
- 3. Back Pain 10 mins
- 4. Muscle Pain 10 mins
- 5. Arm Muscle Pain (Doctor) 10 secs
- 6. Joint Pains 10 mins
- 7. Jaw Pain 3 mins
- 8. Itchiness on Skin gone 3 mins
- 9. Leg Muscle and Ankle Pains (Doctor) 5 minutes

- 08/19/2015
- Processed Ailments who have Positive relief from Pain
- Location / Gender / Ailment / Time Processed
- SM Cebu Cocolife Cashier -
- Male Stomach Pain 10s
- Female Back Pain 10s
- •
- PhilAm Insurance Agents at SM Cebu
- Male shoulder pain 10s
- Male 1yr Pain on shoulder joint due to Basketball 1min

- 08/19/2015
- Processed Ailments who have Positive relief from Pain
- Location / Gender / Ailment / Time Processed
- - RaiRaiken SM Crew
- Female shoulder muscle pain 10s
- Male shoulder pain 10s
- Female Toothe Ache 10s
- •
- Petron Panagdait,Cebu Crew
- Male Foot Pain / Can not Walk Properly 10s
- Male back pain 10s

- 08/19/2015
- Processed Ailments who have Positive relief from Pain
- Location / Gender / Ailment / Time Processed
- - PSHospital Parking Crew Basement
- Male Knee Pain from Operation-10s Back Pain 10s
- Male Back pain 10s
- Male lower left (bugan) leg 10s
- - PSH Nursing Student 4th F/ Nursing Station -Back pain 10s

- 08/19/2015
- Processed Ailments who have Positive relief from Pain
- Location / Gender / Ailment / Time Processed
- Cebu International Airport / some of my Friends
- Female Shoulder Pain 10 s
- Another Female Shoulder Pain 10 s
- Another Female Back Pain 10 s
- Dunkin Donut Male Crew 1- Back Right Shoulder Pain 10s
- Dunkin Donut Male Crew 2- Back Right Shoulder Pain 10s

Thank You.. Peace to All



kfphilippines@gmail.com